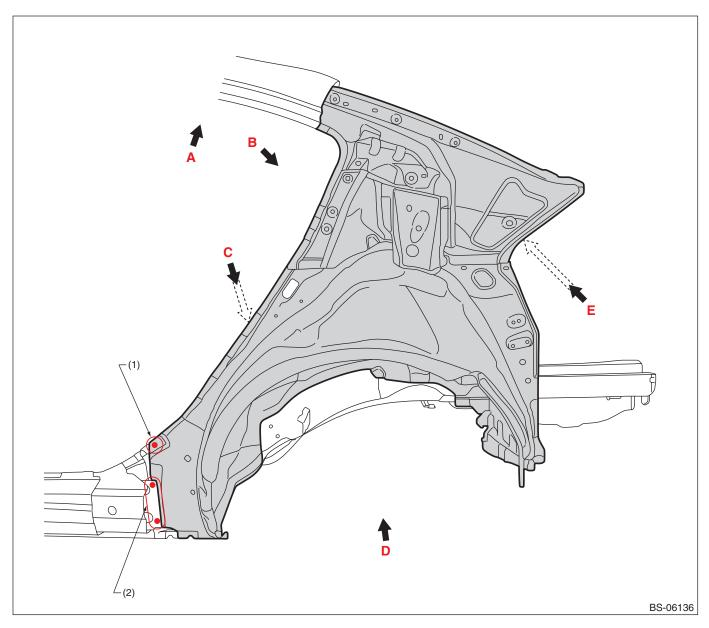
7-11. Rear Quarter Inner (total replacement)

A: REMOVAL

• Overall view (Rear quarter outer, rear skirt, rear side frame upper rear and floor side removal condition)

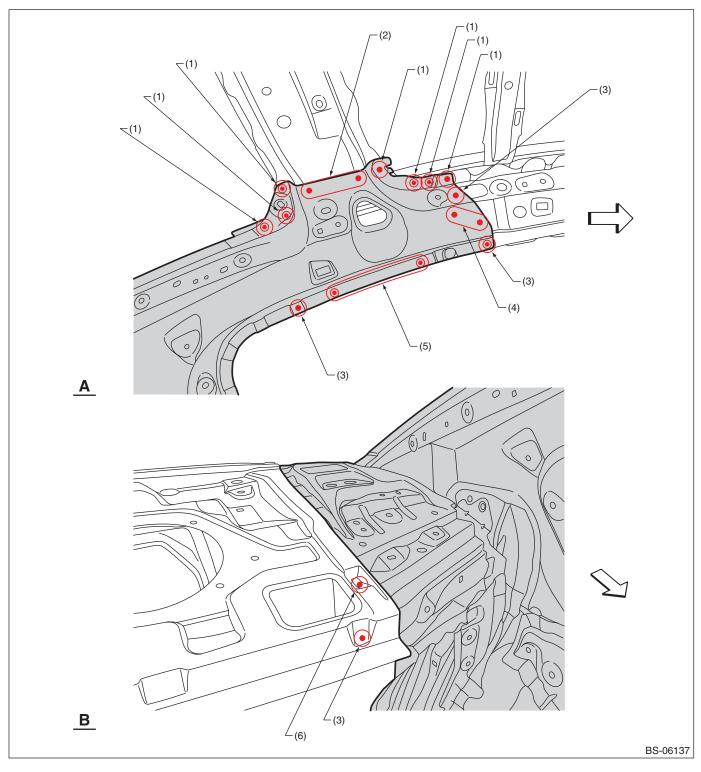


(1) 1 point (outside · 1)

(2) 3 points (outside · 1)

Panel Replacement

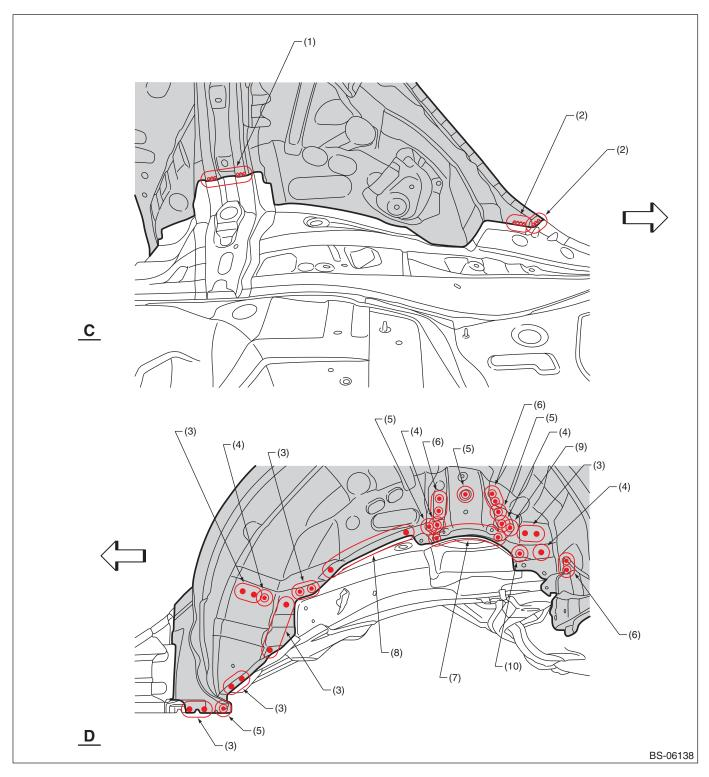
• Views 1



- (1) 1 point (bottom \cdot 1)
- (2) 3 points (bottom · 1)
- (3) 1 point (inside \cdot 1)
- (4) 2 points (inside · 1)
- (5) 3 points (inside · 1)
- (6) 1 point (top · 1)

Panel Replacement

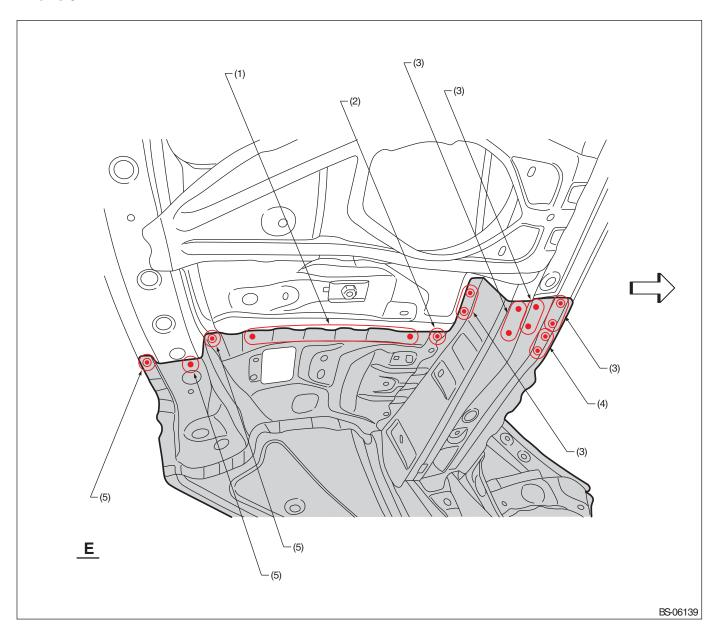
• Views 2



- (1) 2 points (inside · 1, belt sander)
- (2) 1 point (inside · 1, belt sander)
- (3) 2 points (outside · 1)
- (4) 1 point (outside · 1)
- (5) 1 point (outside · 2)
- (6) 2 points (outside · 2)
- (7) 5 points (outside \cdot 2)
- (8) 5 points (outside \cdot 1)
- (9) 1 point (outside · 2) (only LH)
- (10) 1 point (outside · 1) (only LH)

Panel Replacement

• Views 3



(1) 6 points (bottom \cdot 1)

1 point (bottom · 2)

(2)

- (3) 2 points (bottom · 1)
- (4) 2 points (bottom · 2)
- (5) 1 point (bottom \cdot 1)